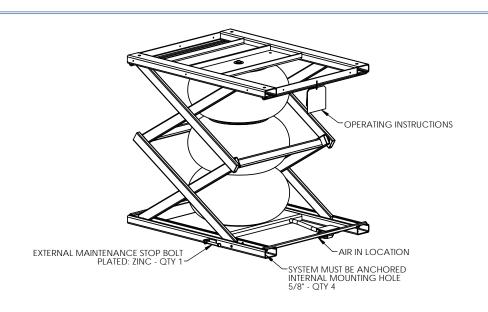
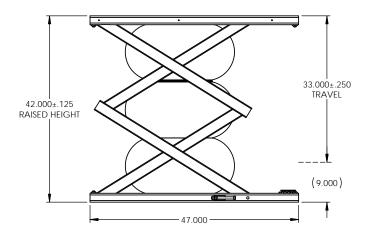
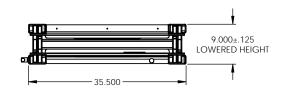


PART#: ALSO3-XX-42-3647







## **SPECIFICATIONS - STANDARD**

CAPACITY: 1,000 - 3,000 LBS

> ALL LOADS MUST BE EVENLY DISTRIBUTED LIFT MAY NOT RAISE TO FULL HEIGHT

WITH MAXIMUM CAPACITY LOAD

CONTROLLER: OPTIONAL CONTROLLER MOUNT: OPTIONAL

INTERNAL VALVE: INTERNAL NON-PILOTED EXHAUST

AIR FEED LINE: 1/2" MINIMUM AIR PRESSURE: 70 - 100 PSI CONTROLLER HOSE: 12 FEET OPTIONAL SKIRT:

(ADD 3-1/2 INCHES PER SIDE TO BASE

OF LIFT DIMENSIONS FOR SKIRTING)

COLOR: LIFT: HERKULES SAFETY ORANGE SCISSORS: HERKULES SAFETY WHITE

SAFETY FEATURES: PRESSURE RELIEF VALVE - QTY 1

CHECK VALVE - OPTIONAL

EXTERNAL MAINTENANCE STOP BOLT - QTY 1

450 LBS (APPROXIMATE)

	WEIGHT SHIPPED:	: 450 LBS (APPROXIMATE)
THE NEED FOR SAFETY DEVICES VARIES WITH EACH APPLICATION OF THIS PRODUCT THIS DRAWING MAY NOT INCLUDE ALL APPROPRIATE SAFETY DEVICES FOR YOUR APPLICATION.  NOTE: SOME DETAILS ARE NOT INCLUDED ON THIS DRAWING FOR MORE DETAILED SPECIFICATIONS, PLEASE INQUIRE PROPRIETARY	TOLERANCES UNLESS OTHERWISE NOTED  X ± .250 XX ± .125 XXX ± 0.030 XXXX ± 0.0050 ANGLE ± 1°	Enkon <sup>™</sup> 2760 RIDGEWAY COURT • WALLED LAKE, MI 48390-1662 • www.enkon.pro
THE INFORMATION CONTAINED ON THIS DRAWING IS PROPRIETARY. IT IS THE SOLE PROPERTY OF HERKULES EQUIPMENT CORPORATION. ANY REPRODUCTION IN PART OR AS A WHOLE WITHOUT THE WRITTEN PERMISSION OF HERKULES EQUIPMENT CORPORATION IS PROHIBITED AND MAY BE UNLAWFUL.		DESCRIPTION A-SERIES LIFT SCISSOR
	DRN: TEP	PART NO.: ALSO3-XX-42-3647
	DATE: 7-1-16	CHKD. BY: DWG NO.: 20161932 REV: SHEET: 1 of 1